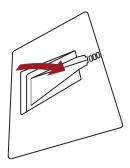
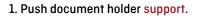
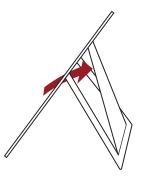
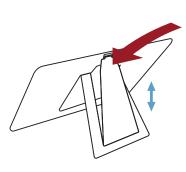
Setup - How to set up your Ergo Know-Me laptop stand



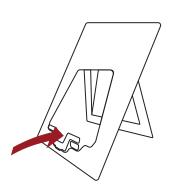




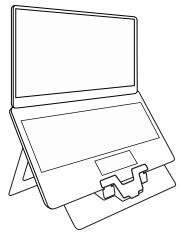
2. Unfold internal rear support leg.



3. Select the apropriate angle setting.



4. Pull out front laptop support.



5. Place laptop on stand.



6. Position your laptop about an arm's length away. Add an external keyboard and mouse to create an ergonomic workstation.

standıvarıus