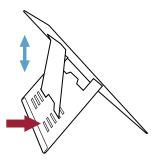
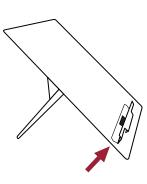
Setup - How to set up your Libro H book holder



1. Unfold rear support.



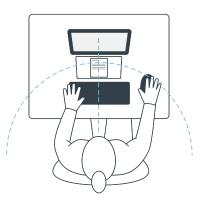
2. Select one of the five angle settings.



3. Push to form document support.



4. Place a document on the holder for convenient reading.



5. Position the document holder between laptop and keyboard to create an ergonomic workplace.

standıvarıus